
## Calculus 140, section 4.2 The Mean Value Theorem

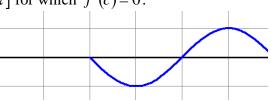
notes by Tim Pilachowski

We begin with Rolle's Theorem [Theorem 4.4] (named for Michel Rolle): "Let *f* be continuous on [*a*, *b*] and differentiable on (*a*, *b*). If f(a) = f(b), then there is a number *c* in (*a*, *b*) such that f'(c) = 0."

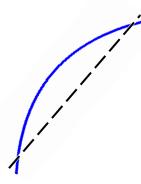
If *f* is a constant function, then f'(x) = 0 for all values in (a, b). If *f* is not a constant function, then by Theorem 4.2 (Maximum-Minimum Theorem) the maximum and minimum values are distinct. Since f(a) = f(b), either the maximum or minimum (or possibly both) must occur at an interior point *c* on (a, b). Because, by hypotheses, *f* is differentiable on (a, b), and therefore at *c*, then by Theorem 4.3 f'(c) = 0.



Example A: Given  $f(x) = \sin x$ , find all numbers *c* in the interval  $[\pi, 3\pi]$  for which f'(c) = 0.



Rolle's Theorem depends on the condition that f(a) = f(b). If this condition is not met, then we may not have a number *c* in (a, b) such that f'(c) = 0.



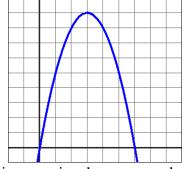
Intuitively, however, when *f* is continuous on [a, b] and  $f(a) \neq f(b)$ , it seems as though it must be true that there is a value *c* on (a, b) where the tangent at *c* is parallel to the secant line connecting (a, f(a)) to (b, f(b)).

Theorem 4.5 [Mean Value Theorem]: "Let f be continuous on [a, b] and differentiable on (a, b). Then there is a number c in (a, b) such that

$$f'(c) = \frac{f(b) - f(a)}{b - a}.$$

In the text there is a five-line proof which uses an intermediate function g and Rolle's Theorem.

Example B: Consider f(x) = x(6-x) on the interval [0, 4]. Find all numbers *c* in the interval (0, 4) for which the line tangent to the graph is parallel to the line joining (0, 0) and (4, 8).



The equation in Example B was solved using basic algebra. One of your text practice exercises has you use the Newton-Raphson method to estimate a value for c for which the line tangent to the graph is parallel to the secant line joining two points.

Example C: I leave my house, and travel the 22 miles to UMCP five days a week when school is in session. a) If the trip takes me 30 minutes, must I have exceeded the 55 mph speed limit on the BW parkway? b) What travel time would prove that I must have exceeded that 55 mph speed limit?

Text Exercise 15 asserts that if  $|f'(x)| \le M$  on [a, b], then  $f(a) - M(b-a) \le f(b) \le f(a) + M(b-a)$ .

Example D [text exercise #18]: Use this result from Exercise 15 to determine lower and upper bounds for  $33^{\frac{1}{5}}$ .